

### The Current Situation of Medical

### **Devices Industry in China**



September. 2018. Beijing

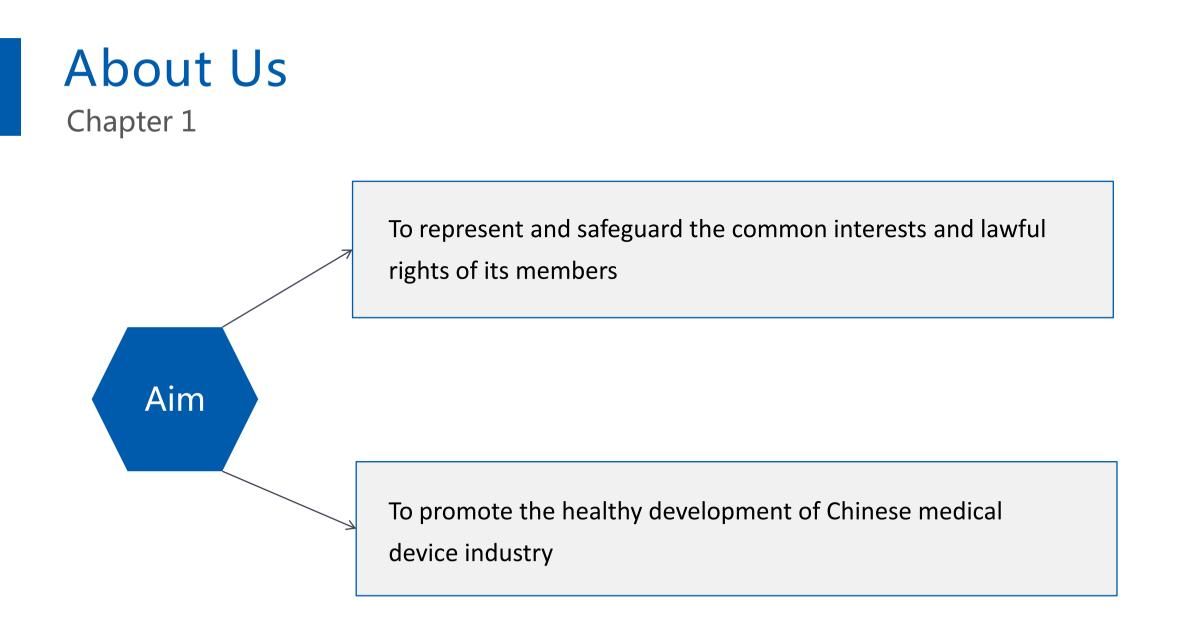


Chapter1	About US
Chapter2	
	The Current Situation

### About Us Chapter 1

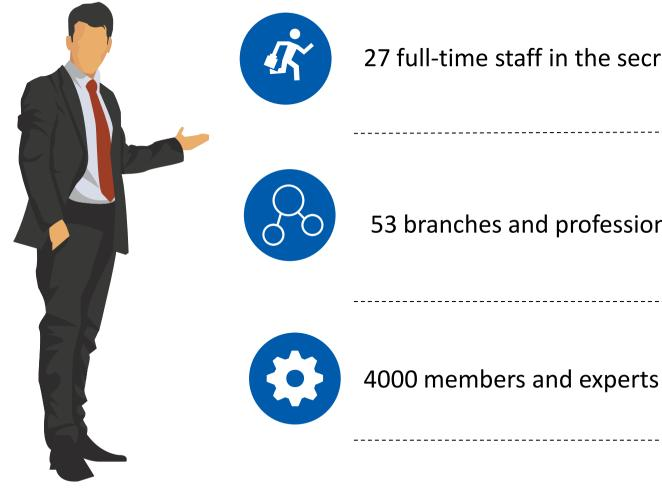
China Association for Medical Devices Industry (CAMDI) is a national, industrial and nonprofit social organization that is founded in 1991 on a voluntary basis, by companies and individuals engaged in medical device manufacturing, management, R&D, investment, inspection, testing, certification consulting, education & training. CAMDI has the corporative qualifications of a social group.

CAMDI is under the supervision and administration of State-owned Assets Supervision and Administration Commission(SASAC). SASAC appoints and authorizes China Federation of Industrial Economics to manage CAMDI on his behalf. Meanwhile, CAMDI is under the professional guidance of relevant organizations such as CFDA,MCA and NDRC.



## About Us

Chapter 1

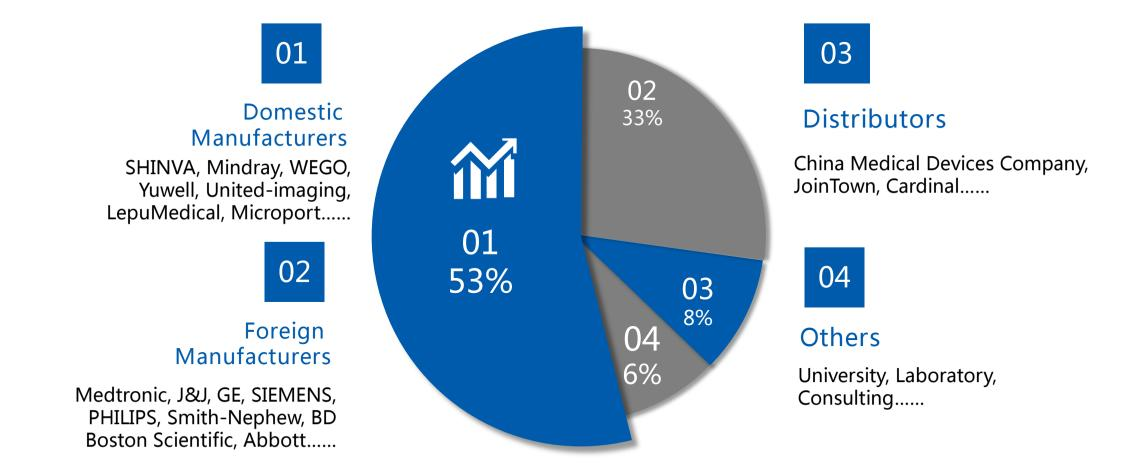


27 full-time staff in the secretariat

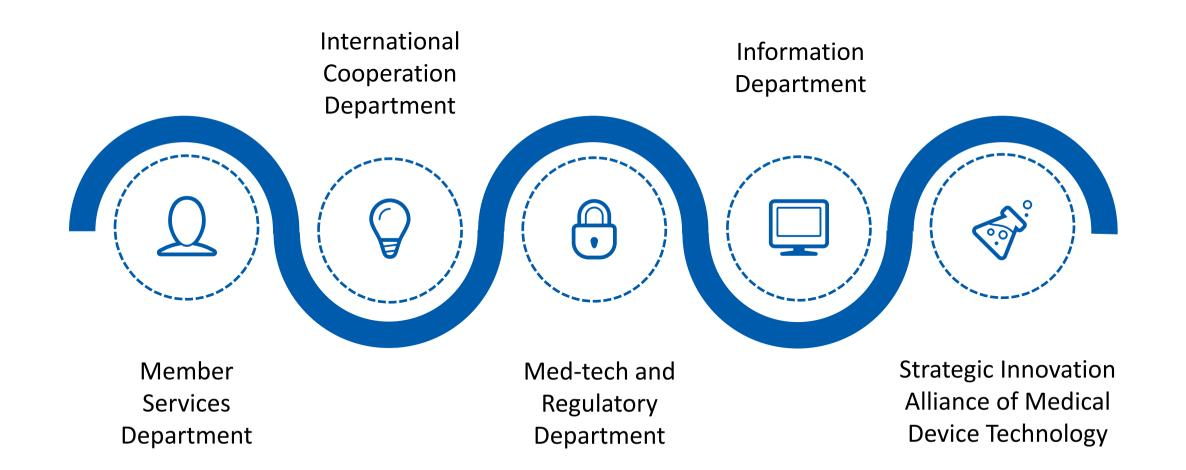
53 branches and professional committees

## About Us

Chapter 1









Chapter 1

Respond to the demands of members

Provide reasonable suggestions for the government to formulate regulatory policies

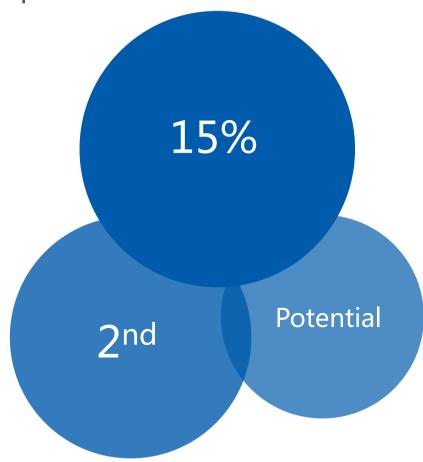
Assist the government in industry services and researches, expand and improve membership services

Widening international communication channels and construct platforms for international cooperation



Chapter1	About US
Chapter2	The Current Situation

Chapter 2



#### **Increasing Fast**

• Annual growth rate styas around 15% since 2001.

#### Great Market

2<sup>nd</sup>

15%

Output value is over 500 billion CNY till 2015. China has become the 2<sup>nd</sup> largest market in the world.

#### More Innovative Devices

### Potential

- More domestic manufacturers focusing on promoting technology and innovating.
- Great need of health care.

Chapter 2

### Market Scale of Medical Devices

It grows from 17.9 billion CNY in 2001 to 370 billion CNY in 2016, with an annual

average growth rate of around 15%.

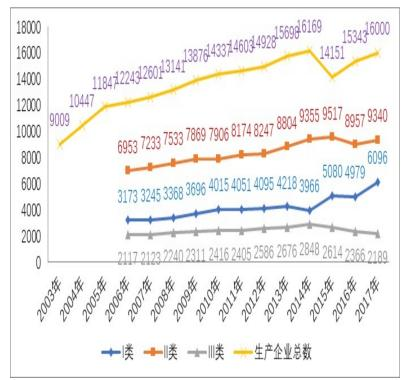


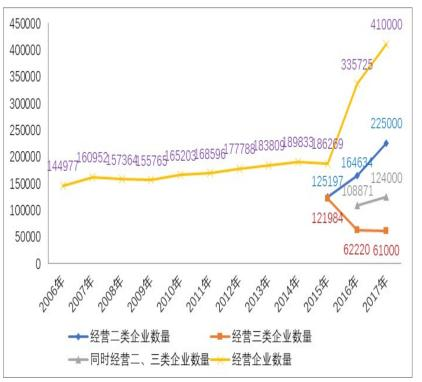
Chapter 2

### Numbers of China Medical Devices Manufactures

16,000 manufacturers, including 6,096 Class I enterprises, 9,340 Class II enterprises and 2,189 Class III enterprises

410,000 medical device business enterprises with operating license (Class II and Class III)





### **Import and Export**

In 2017, the total trade of medical devices in China is amounted to 42.1 billion dollars (8.1%) the total value of imports is amounted to 20.4 billion dollars with a year-on-year growth rate of 10.3% the total value of exports is amounted to 21.7 billion dollars with a year-on-year growth rate of 5.8%



#### 2017 China Medical Devices Industry Output Value

Above-scale Sample Enterprises According to the Statistics by the MIIT

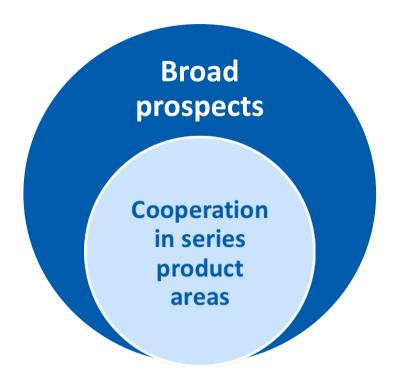
Industry	main operating income (in CNY billion)	YoY (%)
Medical instruments and equipment manufacturing	282.81	10.7
Sanitary materials and medical supplies manufacturing	226.68	13.5
Total	509.49	12.1

Industry output value calculated by CAMDI: over CNY 500 billions

### Space of industrial development

	Developed country	China
Medical industry	More Than 10%	Less Than 5%
accounts for GDP		
Medical devices market	About 1:1	About 1:3~4
versus Drug market		
Global market share	72% (US,Europe,Japan)	About 14%
Domestic market share	70%	30%
Market concentration	Higher	Lower
GPO	Higher	Lower

Prospects of Chinese and foreign companies cooperation





# THANK YOU!

Yang Xiaofang Deputy Secretary General